
FORTRESS



Mechanical Trapped Key Interlocks Certified to PLe

mGard



Introduction to mGard

Trapped key interlocking is a tried and tested method of mechanically safeguarding machines and processes.

Mechanical keys eliminate most of the electrical wiring associated with other types of interlocks making them cost effective to install.

The Fortress mGard is suitable for use up to SIL3 (IEC 62061) and Category 4 PLe (ISO 13849-1).



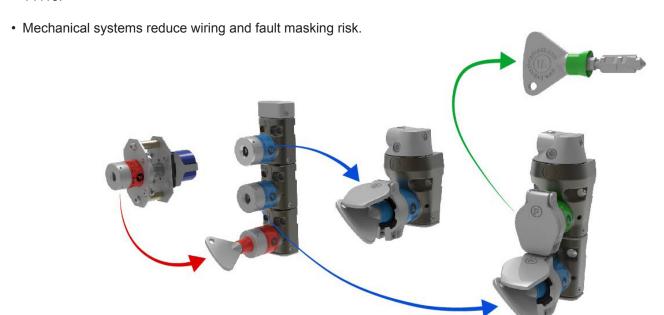
Why Interlocks?

Interlocks are mechanical, electrical or other types of devices, the purpose of which is to prevent the operation of hazardous machine functions under specified conditions. Interlocking can be used to help protect personnel and equipment, enforce processes, and improve productivity.

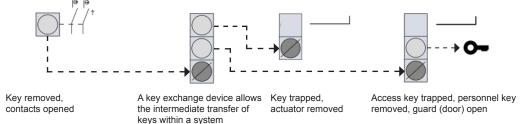
More information on interlock devices and their use on machinery can be found in ISO 14119, Safety of machinery - Interlocking devices associated with guards - Principles for design and selection. Further information on trapped key interlocking can be found in the technical specification ISO/TS 19837.

Why Mechanical?

- · Mechanical interlocking can be used to control hazardous energy sources.
- A key from one isolation control device can be used in an intermediate transfer (key exchange) device to release keys for multiple guards.
- Personnel keys released from access locks can be used to proactively prevent unexpected start up of machinery as per ISO 14118.



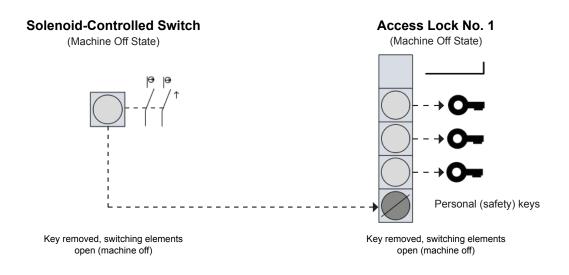
Key Operated Switch Key Exchange Device Access Lock Access Lock with Personnel Key

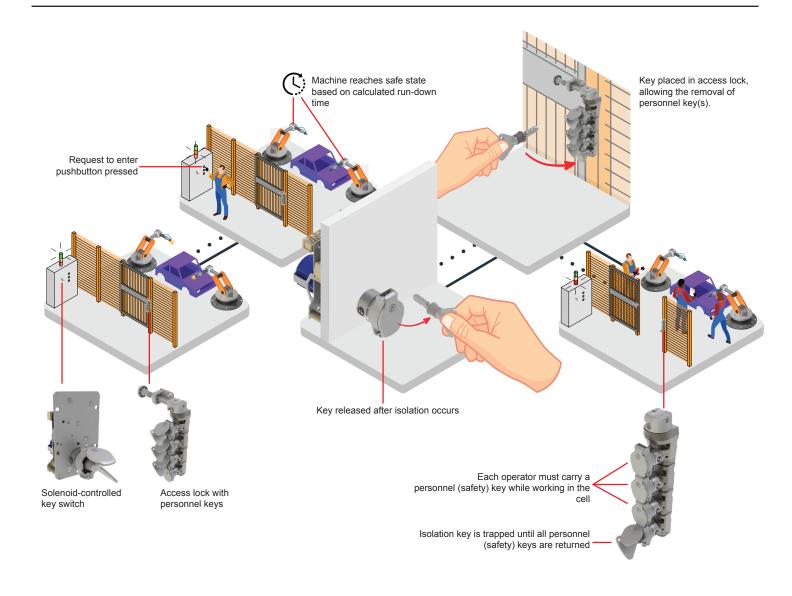


Welding Application

Application Requirement:

For this welding application, the machine design requires that operator access is only permitted after machinery has come to a controlled stop and power to the cell has been isolated. After access, the design prevents unexpected energisation and start up when multiple operators are performing maintenance through the use of Personnel (safety) Keys.

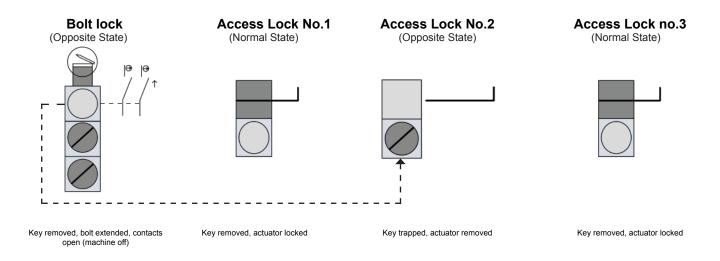


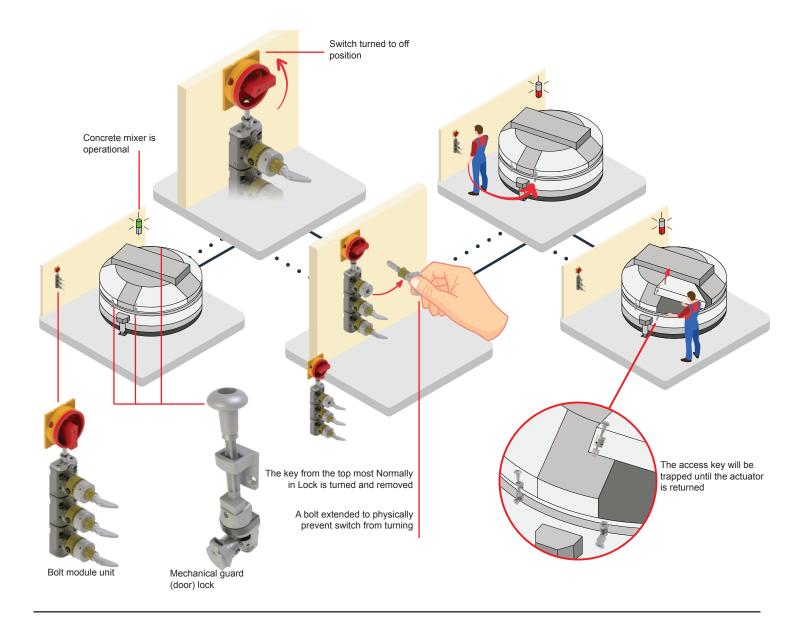


Mixer Application

Application Requirement:

Industrial concrete mixers have multiple access hatches that are safeguarded by mechanical interlocks. These access hatches are opened for scheduled cleaning. Access is only allowed once the power to the mixer has been isolated and mechanically secured.



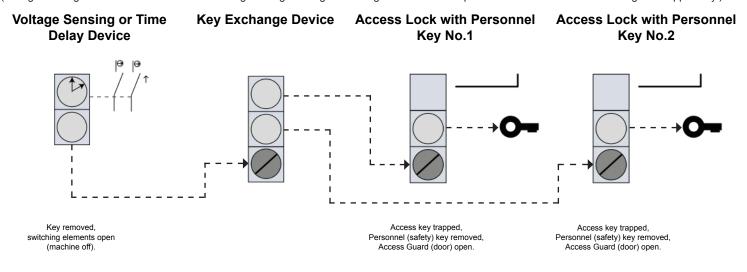


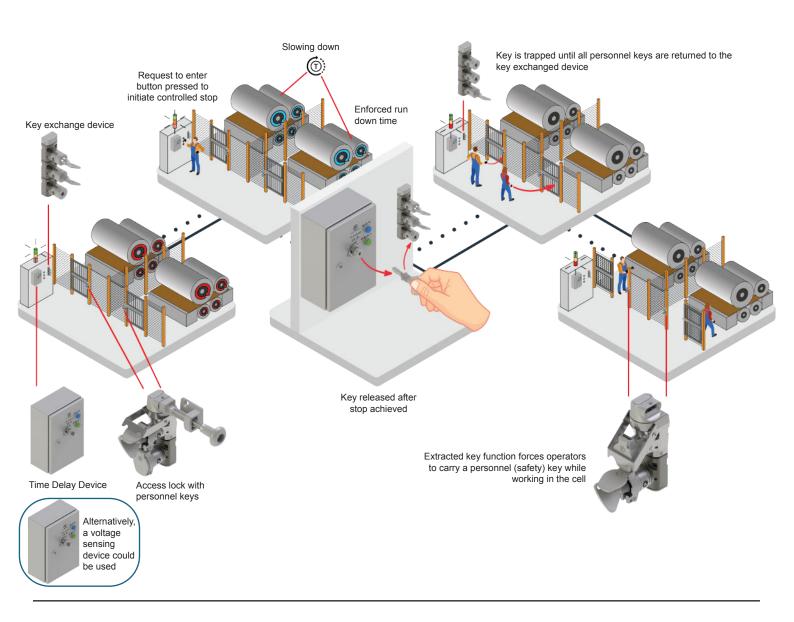
Double Backer Application

Application Requirement:

The double backer design needs hazards to come to a controlled stop before access is permitted. A time delay device ensures the time required to reach the controlled stop has elapsed before releasing a trapped key. Once released, a key is taken to an exchange, releasing access keys. Access keys are taken to the access locks, releasing personnel keys. Personnel keys are taken by personnel to prevent the movable guard from being closed whilst they are within the cell.

(Voltage sensing devices can also be used ensuring the target voltage indicating the controlled stop has been reached before releasing in a trapped key.)





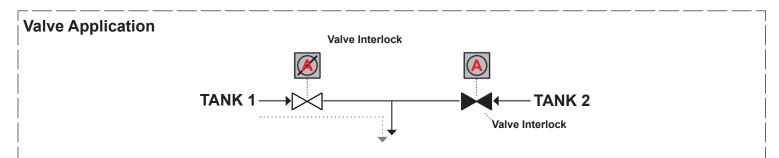
Valve Interlocks

Fortress supplies a range of interlocks suitable for valve applications and for pneumatic isolation. With the incorporation of a mechanical module and key to a valve, Fortress has created a simplified solution for controlling the position of the valve and preventing the valve movement.









In this application, only one of the tanks can feed into the supply at once. The use of Valve Interlocks ensures only one of the lines can be open because the two interlocks share a single key. Each valve can only be opened while a key is trapped in the locked position in the lock.


The use of multiple trapped key interlocked valves can ensure that intermediate states are also controlled and enforced.

Specials and Custom Devices for Applications

Over the years, Fortress has produced many special-purpose devices designed to meet the specific needs of its customers and applications within their industries. Some of these devices include standalone time delay or voltage sensing devices and complex key sequencing exchange boxes. Some of these devices have been added to the mGard range as their popularity in applications has grown throughout the years, but are considered non-standard or specials solutions due to the extended lead time required to design and manufacture. Fortress has developed a trapped key range with third party approved ATEX and IECEx approval for safe use in explosive atmospheres and hazardous locations.

Fortress has also helped customers create completely custom devices that were specific to one individual application. These devices were created in collaboration with engineers between both parties to better understand the needs and constraints of the application. Fortress is pleased to offer advice and assist without obligation; although a simpler solution may be proposed through standard mGard devices or the other ranges Fortress has to offer.







Definitions & Sequencing

Fortress trapped key solutions are designed to allow a multitude of sequencing options to match your specific applications. Before we discuss some different sequences, there are some definitions which help understand the 'state' of a product at a given moment.

Definitions

Product State - the condition a product is in relating to locks (and if applicable) switch contacts.

Normal State – is a condition of a 'device' which the part number will describe. Typically, Normal State is referred to as the machine is running, switches are in their 'normal' position (normally closed and normally open), and access to any hazardous zone is not permitted.

Opposite State – is the opposite of the normal state. Typically, opposite state is defined as hazards in a safe state, with any guards opened with operators performing tasks.

Transition State – is any point within the transition of a product being operated from its Normal State to reach its Opposite state.

Lock States - the condition of a lock relating to operable keys.

The mGard range of products allows keys to be transferred from different devices to perform specific functions. In this sequence, the operation of a key can change. A key could be used for both isolating a switch, and to access the entryway to a safeguarded space.

Lock Group – All locks of one state within a product (i.e., all Normally In Locks, or all Normally Out Locks).

Normally In Locks (NIL) – Locks with a key inserted and trapped (rotated clockwise 120°) in position in the normal state.

Normally Out Locks (NOL) – Locks with no key inserted or trapped (empty locks) in normal state.

Sequence - The order of operation of locks within a given device.

Fully Sequenced – Locks of a given Lock Group must operate in order starting by removing the key from the top-most lock, followed by the adjacent lock and so on. (When keys are inserted, the keys must be entered into the bottom most lock first, and inserted in order, with the key entered into the top-most lock of the given group last).

Partially Sequenced – The top-most lock of a given Lock Group must be operated first (key removed), followed by any remaining locks in that group in any order. (When keys are inserted, the top-most lock must be operated last).

Non-Sequenced - Locks within a given Lock Group can be operated in any order. No specific lock must be operated first.

Standard Sequence Types - How the NIL and NOL locks operate for a given product. In this brochure, the standard sequence will be listed for each product type.

Sequencing





Sequence Letter	Normally In Locks	Normally Out Locks	Type of Lock at top of product
Z	Partially Sequential	Partially Sequential	Normally In Lock (NIL)
Y	Non-Sequential	Non-Sequential	Normally In Lock (NIL)
W	Partially Sequential	Non-Sequential	Normally In Lock (NIL)
V	Fully Sequential	Fully Sequential	Normally In Lock (NIL)

Devices may be applicable for Control Interlocking or Power Interlocking

Panel Mounted

Panel Mounted Weatherproof

In Enclosure


Key Switch(es)







Rotary Handle Operated Switch Control Unit





Bolt Interlock with Limit Switch









Mini Solenoid Controlled Key Switch(es)







Key Operated Switch Control Unit



Bolt Interlock with Switch





Circuit Breakers

Solenoid Controlled Key Switch(es)







Electronic Time Delay Unit



Valve & Pneumatic Interlocks





ATEX and IECEX Approved Solenoid Controlled Switch





ATEX and IECEX Approved Key Switch

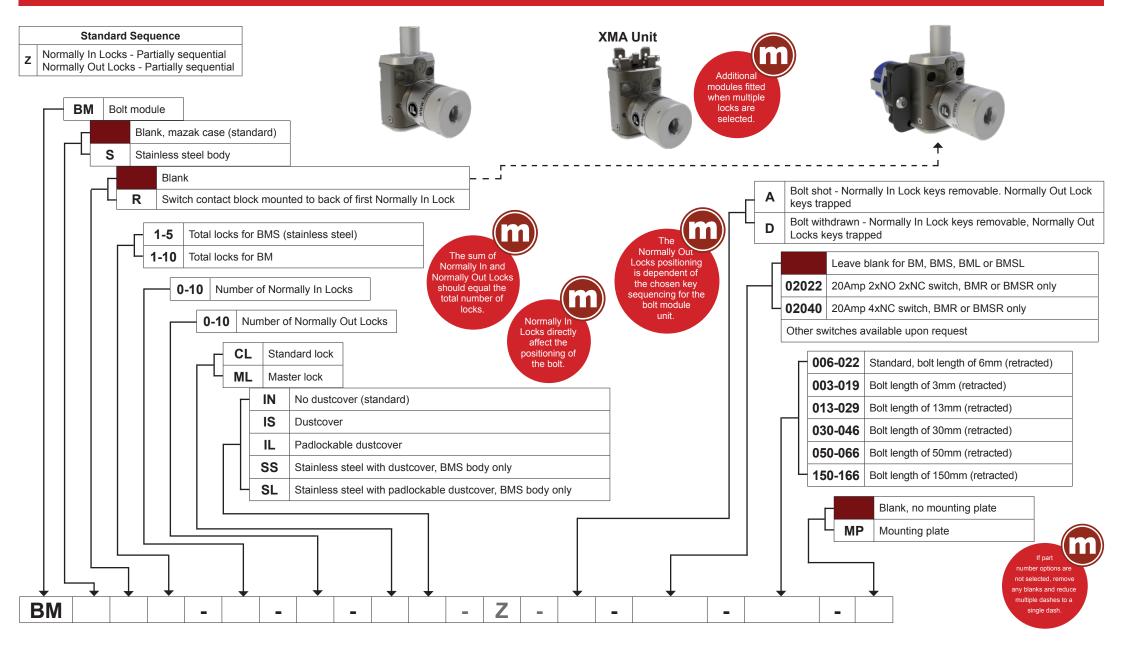


Voltage Sensing Unit

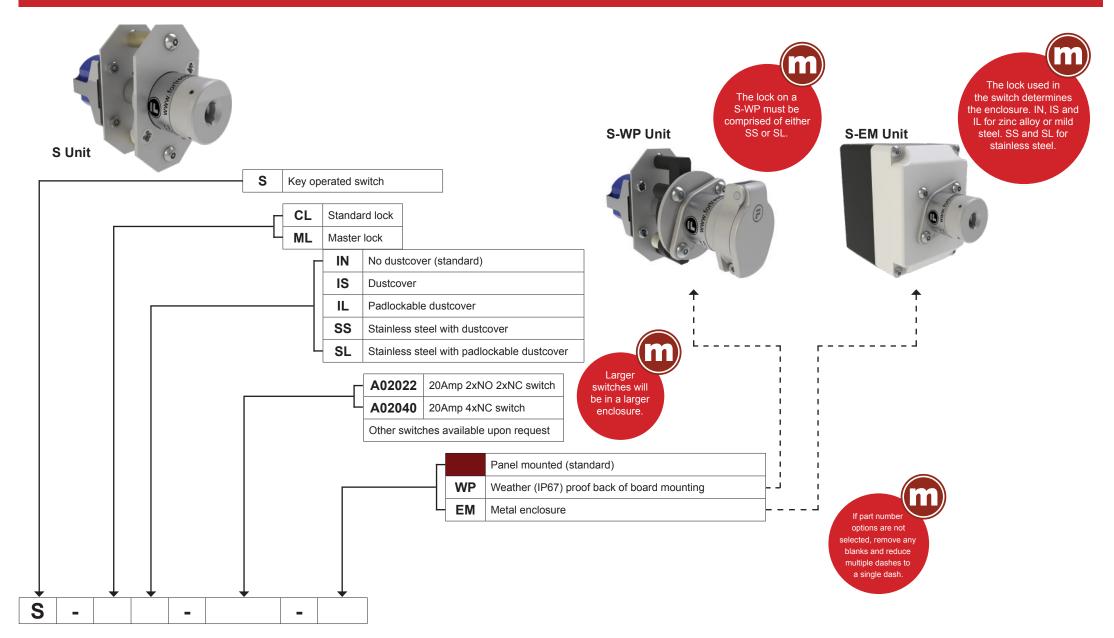
→ Keys & Locks **Key Exchange** → Accessories Modular Key Exchange Unit Modular Key Unit with Switch(es) **Extension Module** Standard Masterable **Interlocking Device for Guards (Door) Dustcovers (Available as Standard & Padlockable)** Single Guard (Door) Interlock Multiple Modular Guard (Door) Interlock Colours available for key seal and lock label. Colours available for key bow and Padlockable Hasps (For 3x Padlocks) dustcovers. Forced Personnel (Safety) All in One Guard Key Guard (Door) Interlock (Door) Interlock 3 lines of 10 characters available for engravings. Low Profile Back of Board Mounting Kit **Actuators** Spring Released Handle Operated Actuator Self Aligning **Fixed Actuator Compressible Actuator Handle Operated Actuator Actuator**

Power Isolation: Power Interlocking

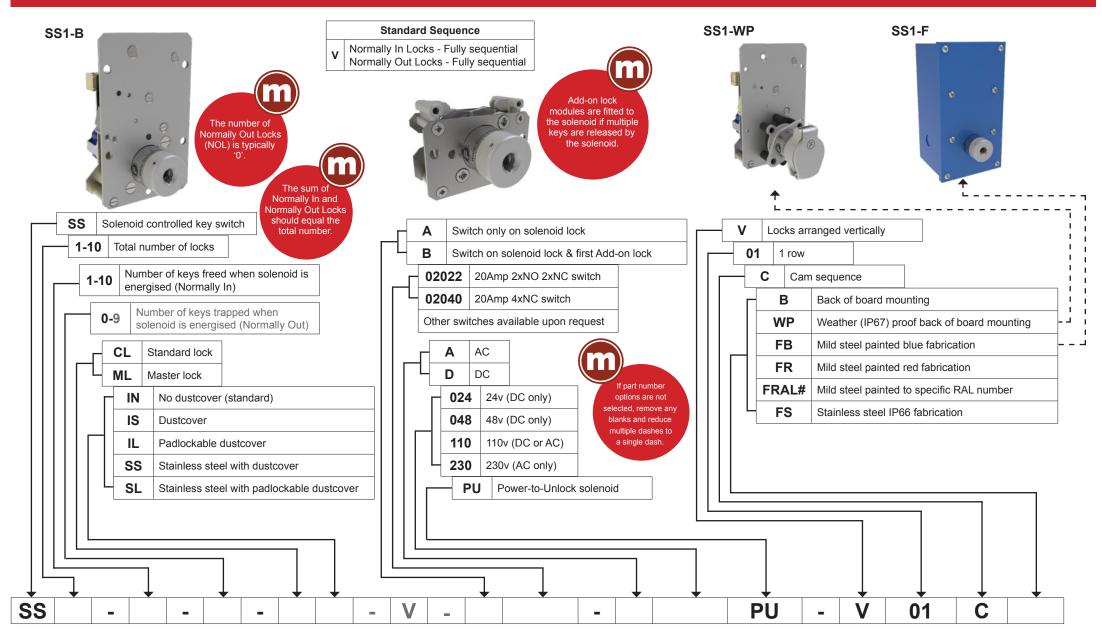
Bolt Module Unit



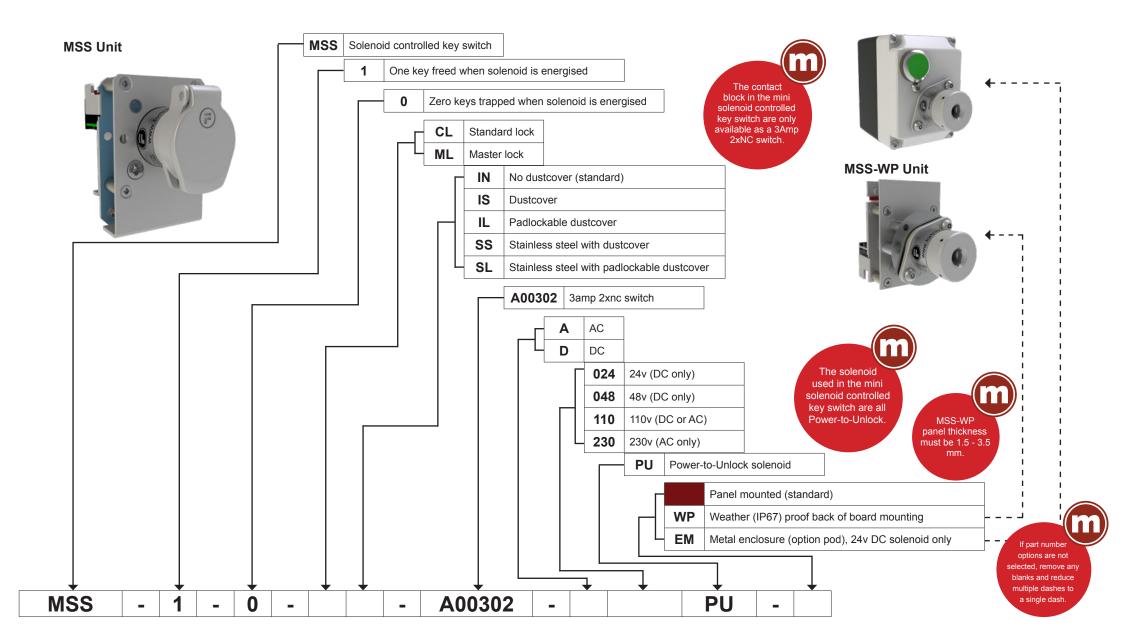
Key Operated Switch



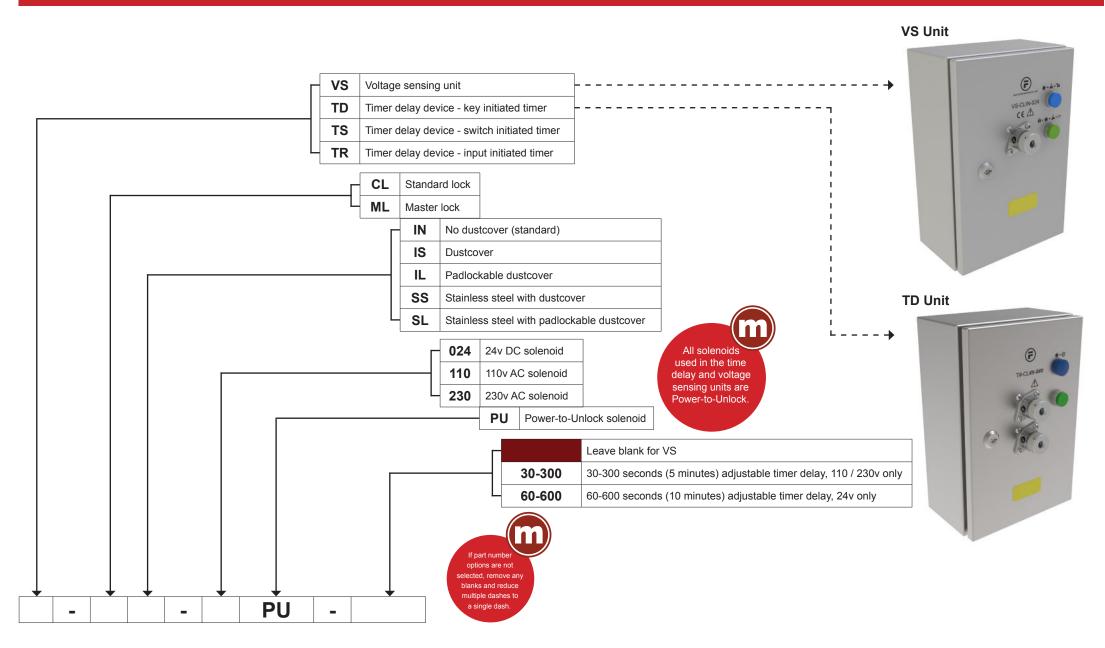
Solenoid Controlled Key Switch



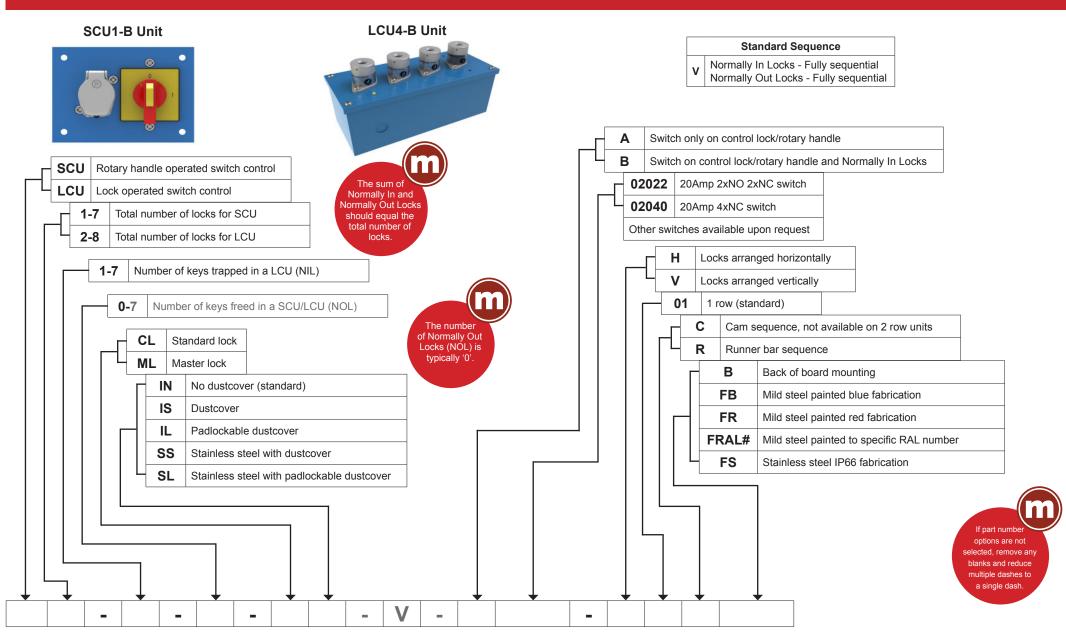
Mini Solenoid Controlled Key Switch



Time Delay and Voltage Sensing

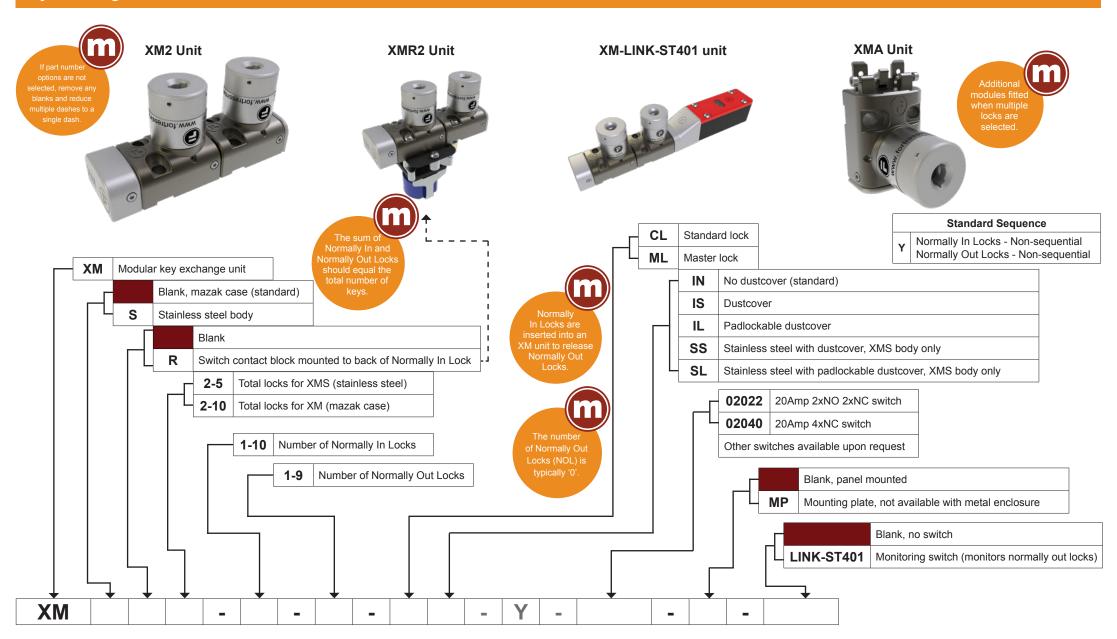


Switch Control Unit

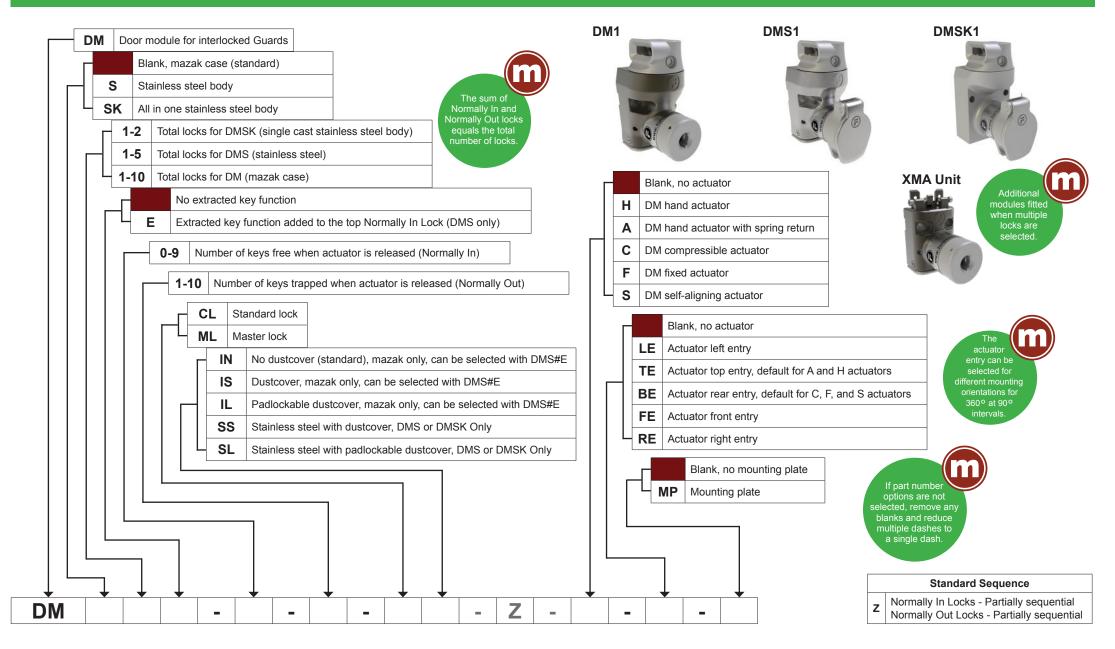


Intermediate Transfer

Key Exchange Units



Interlocks for Guards (Door)



Keys & Accessories

Keys & Accessories CLK Standard key **CLK-SUSS** MLK Masterable key SU Uni directional No seal (low profile keys only) S Silver seal, (CLK standard) G Gold seal, (MLK Standard) **MLK-SUGS** C Coloured seal and/or bow S Standard cut M Master cut, masterable key only (MLK) Standard colour seal / no seal V Viton (black) seal, (only if C is selected) L Green seal, (only if C is selected) **MLK-SUCS-VYB** Υ Yellow seal, (only if C is selected) 0 Orange seal, (only if C is selected) to be selected. Red seal, (only if C is selected) White seal, (only if C is selected) В Blue seal, (only if C is selected) Blank, no colour for bow (standard) **CLK-SUNS-LP VB** Black bow, (only if C is selected) bows allow for easy GB Green bow, (only if C is selected) YB Yellow bow, (only if C is selected) OB Orange bow, (only if C is selected) If part number RB Red bow, (only if C is selected) **WB** White bow, (only if C is selected) multiple dashes to BB Blue bow, (only if C is selected) a single dash. SU Low profile bow, only if n (no seal) is selected

Keys & Accessories

Keys & Accessories

Stainless Steel Dust Cover



Part Number

Stainless Steel Padlockable Dust Cover



Part Number

Padlockable Scissor Hasp



Part Number Los3 Padlockable Scissor Hasp with Cable



Part Number

Back of Board Adaptor



Part Number
M-BOB

Add-On Lock Module



Part Number

XMA-CLIN: Mazak body, no dustcover

XMA-CLIS: Mazak body, dustcover

XMA-CLIL: Mazak body, padlockable dustcover

Stainless Steel Add-On Lock Module



Part Number

XMSA-CLSS: Stainless steel body, dustcover

XMSA-CLSL: Stainless steel body, padlockable dustcover

FORTRESS

·FORTRESS ·

We have the peace of mind that our workers are safe and protected by Fortress equipment.



FORTRESS:

Fortress' best quality is providing each customer the most robust and safe solution - all while being completely customizable and retaining a high level of quality.



·FORTRESS

Fortress is best at providing customised solutions at a rapid turnaround - reacting immensely to a challenge to put the customer's needs first.



FORTRESS

We value suppliers that can help navigate the standards and provide guidance that is directly linked to our applications.



Fortress Global Offices and Manufacturing Facilities

www.fortress-safety.com

Fortress Interlocks Ltd +44 (0)1902 349000

Fortress Interlocks USA +1 (859) 578 2390

Fortress Interlocks Pty Ltd +61 (0)3 9771 5350 Fortress Interlocks China +86 (021) 6167 9002

Fortress Interlocks India 9 +91 7042358818





Notes

